Thank you for stopping in to view activities. I explain ahead of reading that I want children to act as bears. So after I read the bear line, the children make bear claw hands and say "Grrr!" They can also come up with their own gestures for the other animals to be more interactive. The template for the **tear bear** is provided here.

I printed out the template and glued to a piece of construction paper for background. Then children can tear pieces of black and brown construction paper to cover the template.




I used cardstock for this one to keep it stiff on the large popsicle stick.



This is a template for a tear bear. To make the tear bear on a stick, print out on cardstock. To do the tear bear on background of construction paper, print on regular paper. Then use torn construction paper to complete.

Craft for **Twelve Days of Summer** by Sherri Maret Illustrated by Thomas Hilley



Name: **CWELVE DAYS** OF SUMM

By Sherri Maret

Illustrated by Thomas Hilley

| Name: | Name: |
|--|--|
| Use the Twelve Days of Summer page to identify this information. | Use the Twelve Days of Summer page to identify this information. |
| What is the title? | What is the title? |
| Who is the author? | Who is the author? |
| Who is the illustrator? | Who is the illustrator? |
| | |

| Name: | |
|-------|--|
|-------|--|

Twelve Days of Summer


How many animals were counted in the story? Add them up!


| Man D | | |
|-------|------|--|
| | | |
| | | |
| | | |
| | | |


Name: ____

Twelve Days of Summer

How many animals were in the story?











Sunfish ____

Bear ____

Turtle ____

Swan ____

Possum ____

Crawdad ____

Bobcat ____

Butterfly ____

Heron ____

Raccoon

Elk ____

Moose ____














TOTAL _____

Twelve Days of Summer

Draw a line from the animal name to the matching picture.



Twelve Days of Summer by Sherri Maret

Write the name of the animal under its picture. Use the word bank below.

